

SEG3101 (Fall 2010)

Basics : the Requirements Engineering Process

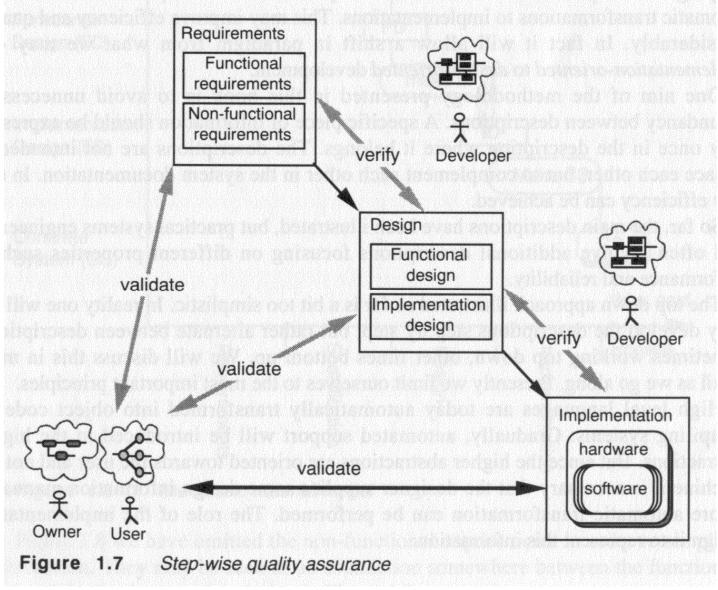
Gregor v. Bochmann, University of Ottawa

Based on Powerpoint slides prepared by Gunter Mussbacher with material from:

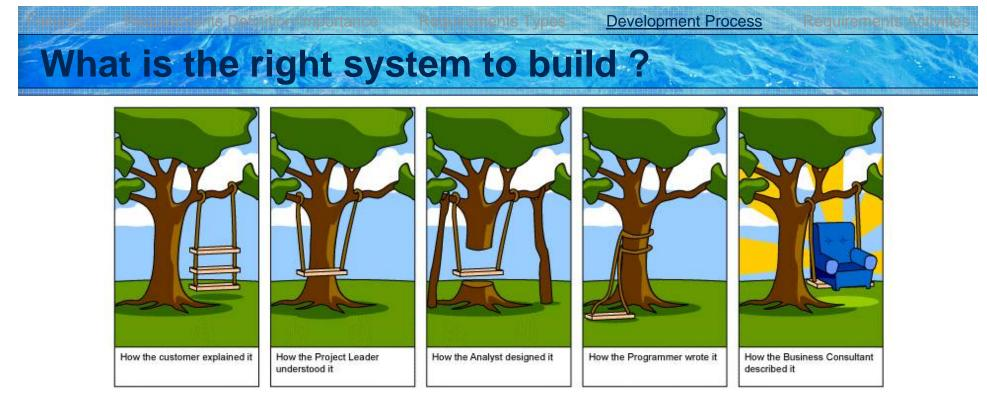
Sommerville & Kotonya 1998, Lethbridge & Laganière 2001-2005, Hooks & Farry 2001, Bray 2002, Pressman 2005, Amyot 2005-2009, Somé 2008





Requirements within the software development process



















Table of Contents

- The Requirements Engineering Process
- Problem Domain and the System/Software-to-be
- Requirements Engineering: Main Activities

• The beginning is the most important part of the work.¹

[1] Plato, 4 B.C.





The Requirements Engineering Process



RE activities and documents (Wiegers)

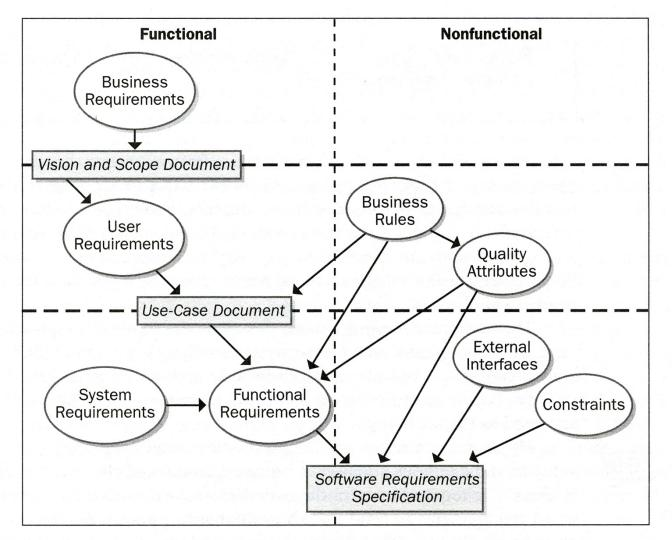


Figure 1-1 Relationship of several types of requirements information.



Notes on previous slide

- There needs to be an arrow from User requirements to System requirements. (The system has to be able to perform certain use cases. The same use cases must be supported by the software, therefore become Software requirements.)
- Business rules (including standards and regulations) are not only non-functional, they also include functional aspects (as shown by the arrows in the diagram).



RE process model

(suggested by Bray)

Again, this diagram shows

- RE activities (elicitation, analysis, specification, HMI design)
- subsequent design activity (internal design)
- RE documents (requirements, specification, HMI specification)

Important point:

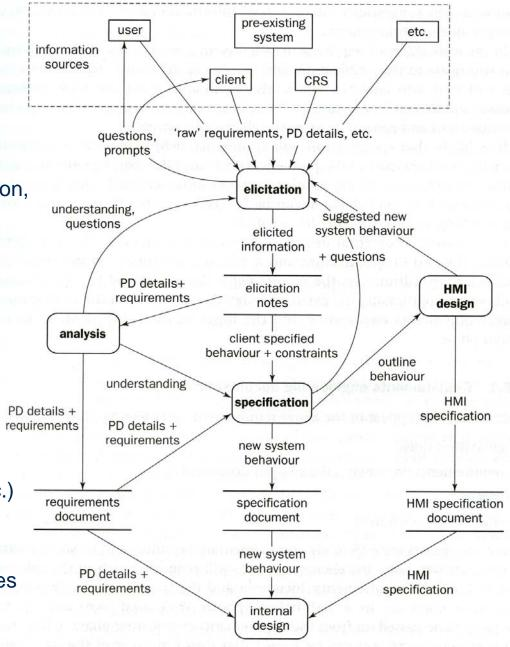
Distinction between

- Problem domain (described by requ. doc.)
- System (to be built) (described by spec. doc.)

Note: one has to distinguish between current (problematic) version of the problem domain, and the projected future version which includes the system to be built.

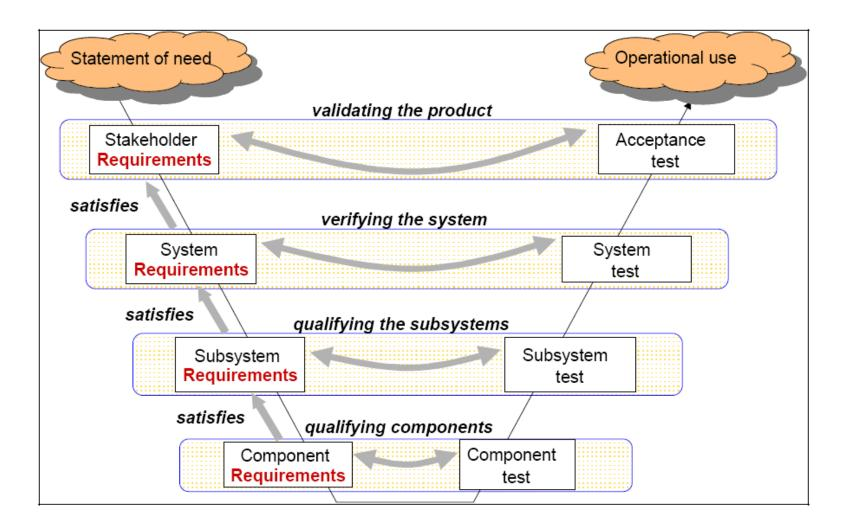
Figure 2.1

Note: CRS - client requirements specification





Typical Layered Approach (V-shaped)



Development Process

Source: Hull, Jackson, Dick: Requirements Engineering, 2004

Notes on previous slide

• This looks like the waterfall process model, but this diagram describes a guite different situation.

- The layers correspond to step-wise refinement in terms of component decomposition.
- For instance, the transition from the first to the second layer is the typical RE process: one starts with the information from elicitation (shown in the first layer), that is, the problematic domain model, and one ends up with a proposal for a new system to be built (which is a component within the projected new domain model).
- Important note: The process of identification of the system to be built and defining its relationship with the new domain model (note that the environment of the system to be built may also be re-organized within the new domain model) is a kind of "design process" that requires creativity.
- The transitions to the lower layers in the diagram are similar processes (you may call them RE at a more detailed level or design processes) SEG3101 (Fall 2010). Basics - the RE process.

10

Difference between RE and design ??

- Much research towards automated SE
 - Compilers automatically generate machine code (correct in respect to program source code)
 - CASE tools automatically generate implementations of UML State Machine models (correct in respect to given model)
 - CASE tools automatically generate state machine models from a set of use case scenarios
 - E.g. PhD work of Dr. Somé
 - Tool for Live Sequence Charts by Dave described in the book "Come, Let's Play: Scenario-Based Programming Using LSCs and the Play-Engine"



Harel's "scenario-based programming" (1)

 Scenarios (use cases) are played into the tool, and may be played out for testing the recorded behavior model.

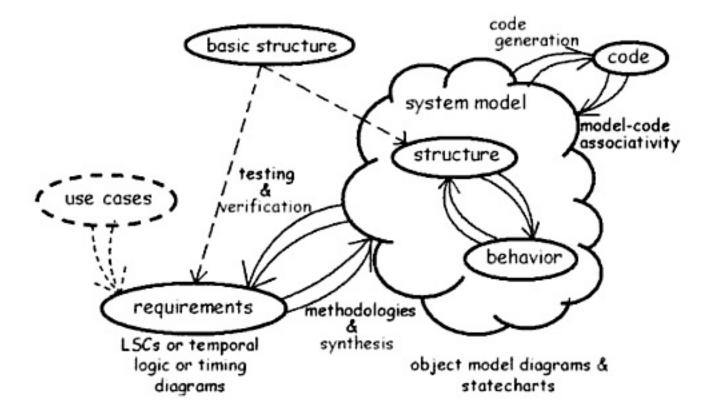


Fig. 2.4. Conventional system development



Harel's "scenario-based programming" (2)

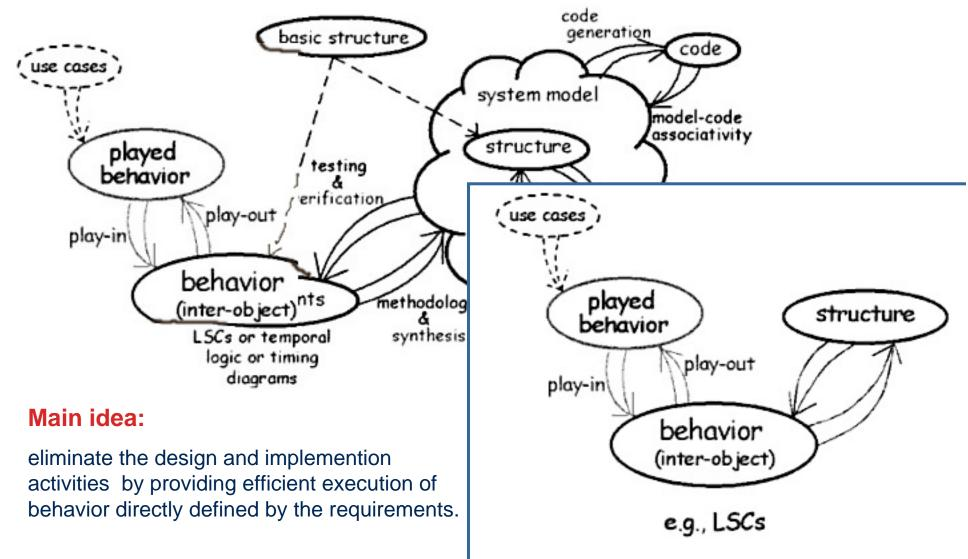
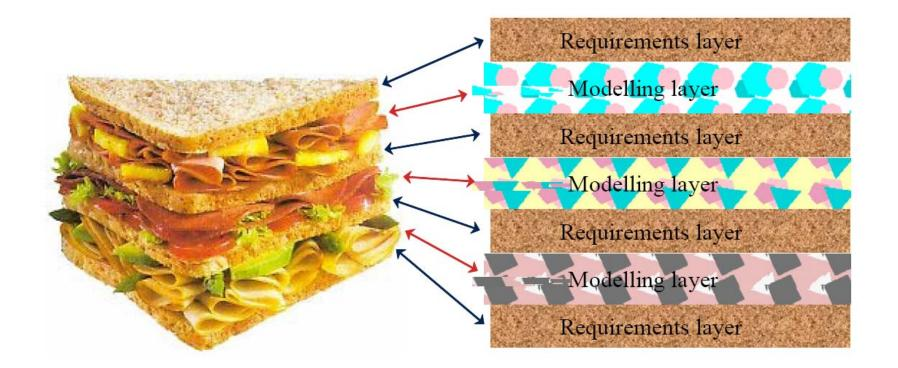


Fig. 2.7. A futuristic system development cycle



Failures Requirements Definition/Importance Requirements Types Development Process Requirements Requirements and Modeling go together Comparison

• The systems engineering sandwich!



Comments on previous slide

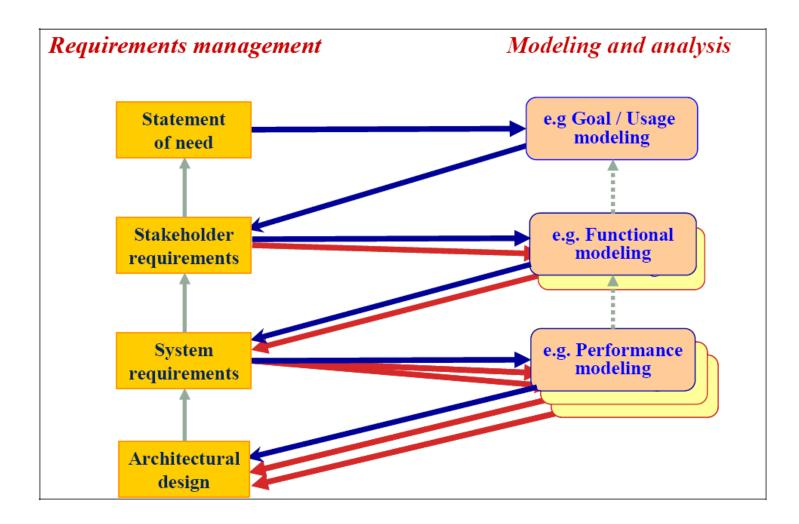
- Why combining RE with modeling ?
- For analysis models help to understand the problem domain
- For documentation models can be used for describing requirements (instead of solely using natural language)

 We will come back to various modeling approaches later in this course.



Back to the Sandwich – consider different levels of details

Development Process

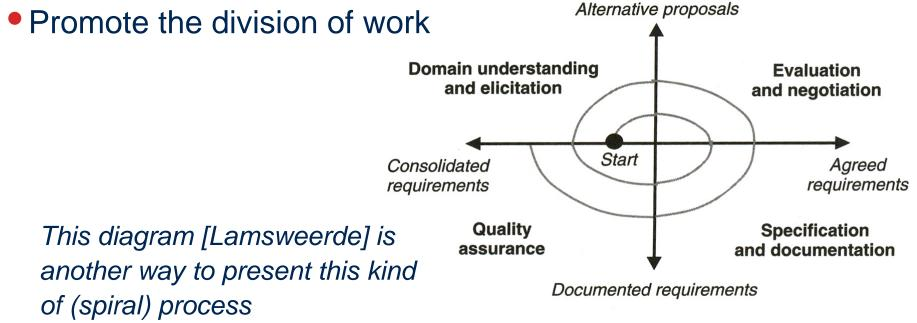


Source: Hull, Jackson, Dick: Requirements Engineering, 2004

Benefits of Requirement Levels (Sandwich)

Principle of step-wise refinement:

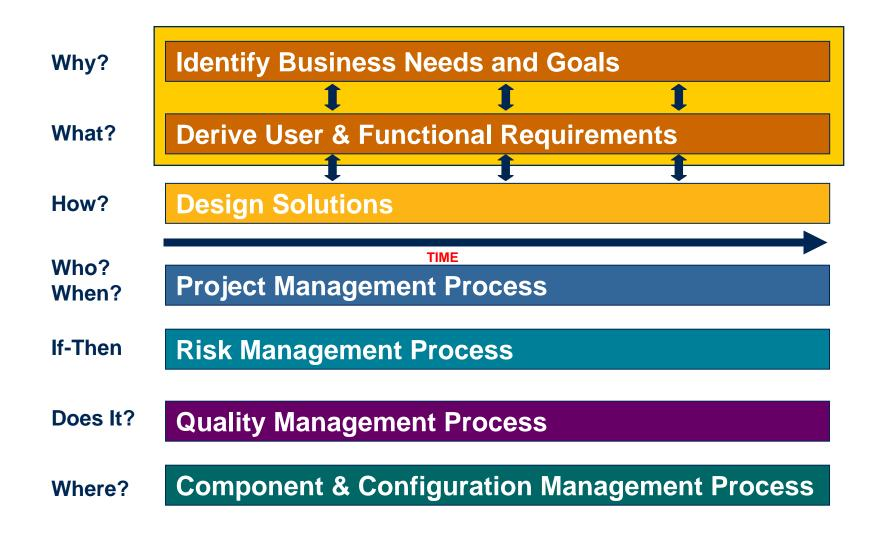
- Focus the attention on the big picture before addressing the details
- Reduce the number of changes by specifying at a lower level the requirements that will not affect the requirements at a higher level







RE Process and Related Activities

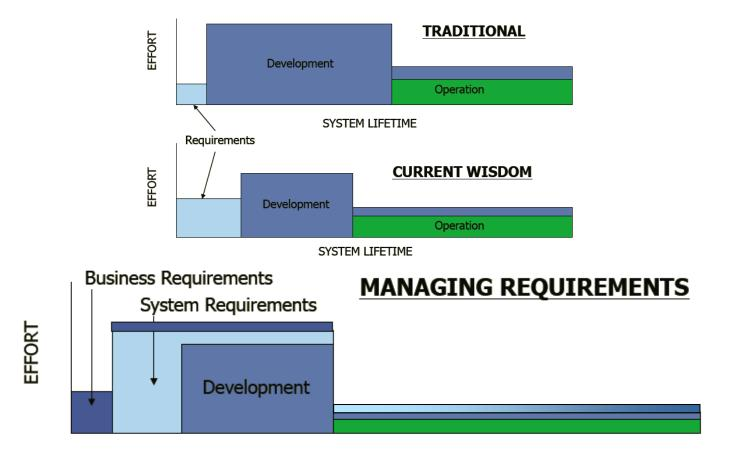


Development Process





 Requirements engineering is a set of activities but not necessarily a separate phase



SYSTEM LIFETIME

Source: Donald C. Gause, Risk Focused Requirements Management, Tutorial at RE'09, September 2009





The Problem Domain and the System/Software-to-be

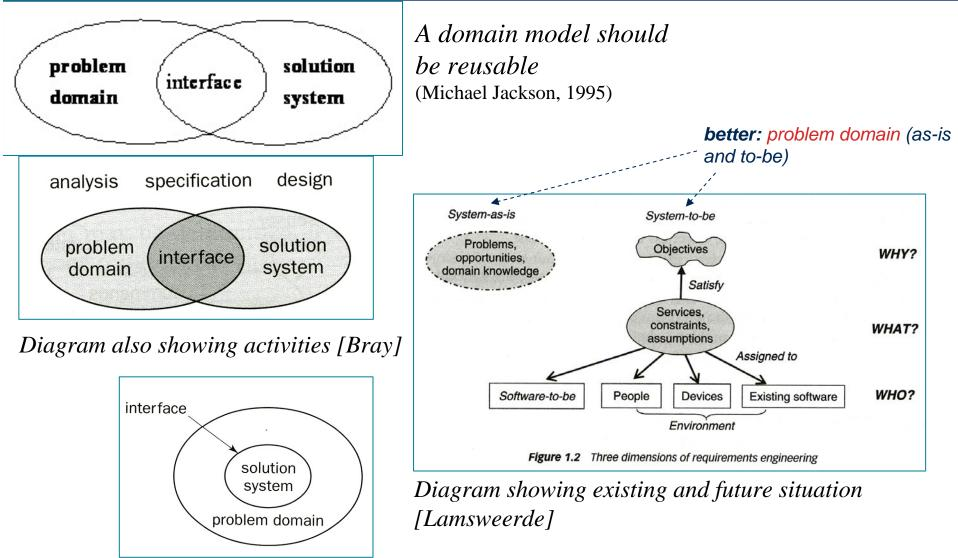


Problem Domain

- The problem domain is the context for requirements
 - Part of the world within which the problem exists
 - Needs to be understood for effective requirements engineering
- Domain model
 - Set of properties assumed / believed to be true about the environment
 - Properties relevant to the problem
 - Problem domain requirements should hold in the proposed new version of the domain.
- Define the system requirements such that:
 - If the system that is built satisfies the system requirements and the environment satisfies the properties assumed for the environment, then the problem domain requirements will be satisfied.
 - In simple words: The system will behave as required if the assumptions hold.



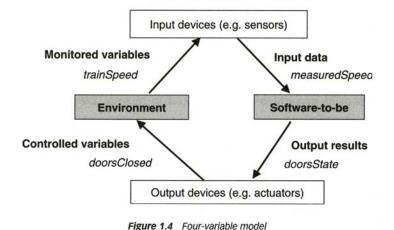
Problem Domain and System-to-be



Problem domain with system-to-be [Bray]



System interface and software interface



Generic architecture of a control system including embedded software [Lamsweerde]

- System and software interface for a control system with embedded software:
 - Software interface: through input and output variables, for instance measuredSpeed (is read by program) and doorState (is set by program)
 - The system includes the software and I/O devices. Therefore the interface of the system with the environment are the monitored and controlled variables of the real world, for instance *trainSpeed* and *doorsClosed*.



Software objects representing real objects

- The software (model) normally contains objects that represent objects in the system environment (e.g. the doorState variable represents the state of the doors in the train)
- Whether they represent the situation in the environment correctly, is another question (for the doorState variable, this may depend on the correct functioning of the door state sensing device).

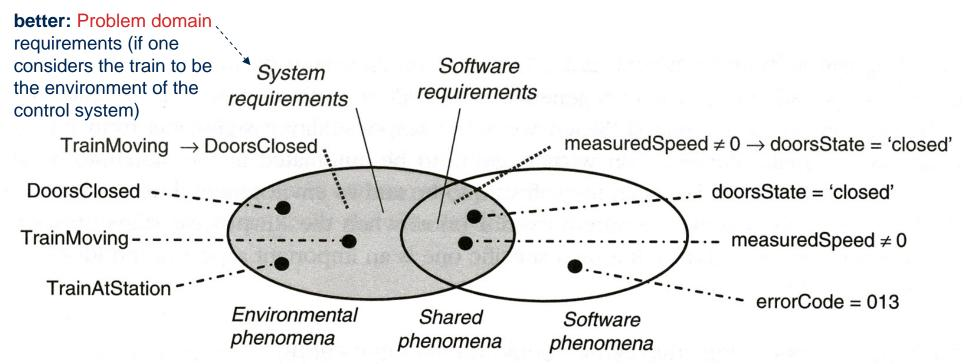


Figure 1.3 Phenomena and statements about the environment and the software-to-be [Lamsweerde]



Main Requirements Activities



Requirements Inception

- Start the process
 - Identification of business need
 - New market opportunity
 - Great idea
- Involves
 - Building a business case
 - Preliminary feasibility assessment
 - Preliminary definition of project scope

Stakeholders

- Business managers, marketing people, product managers...
- Examples of techniques
 - Brainstorming, Joint Application Development (JAD) meeting...



Requirements Elicitation (1)

- Gathering of information
 - About problem domain
 - About problems requiring a solution
 - About constraints related to the problem or solution
- Questions that need to be answered
 - What is the system?
 - What are the goals of the system?
 - How is the work done now?
 - What are the problems?
 - How will the system solve these problems?
 - How will the system be used on a day-to-day basis?
 - Will performance issues or other constraints affect the way the solution is approached?



Requirements Elicitation (2)

- Overview of different sources
 - Customers and other stakeholders
 - Existing systems
 - Documentation
 - Domain experts
 - More ...
- Overview of different techniques
 - Brainstorming
 - Interviews
 - Task observations
 - Use cases / scenarios
 - Prototyping
 - More ...



Requirements Analysis

- The process of studying and analyzing the needs of stakeholders (e.g., customer, user) in view of coming up with a "solution". Such a solution may involve:
 - A new organization of the workflow in the company.
 - A new system (system-to-be, also called solution domain) which will be used in the existing or modified workflow.
 - A new software to be developed which is to run within the existing computer system or involving modified and/or additional hardware.
- Objectives
 - Detect and resolve conflicts between requirements (e.g., through negotiation)
 - Discover the boundaries of the system / software and how it must interact with its environment
 - Elaborate system requirements to derive software requirements



Requirements Specification

- The invention and definition of the behavior of a new system (solution domain) such that it will produce the required effects in the problem domain
- Requirements Analysis has defined the problem domain and the required effects
- Specification Document
 - A document that clearly and precisely describes, each of the essential requirements (functions, performance, design constraints, and quality attributes) of the software and the external interfaces
 - Each requirement being defined in such a way that its achievement is capable of being objectively verified by a prescribed method (e.g., inspection, demonstration, analysis, or test)
 - Different guidelines and templates exist for requirements specification



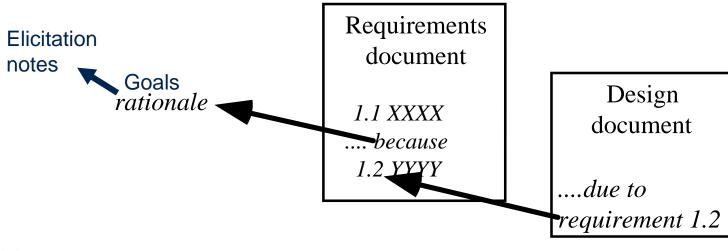
Requirements Verification and Validation

- Validation and verification
 - Both help ensure delivery of what the client wants
 - Need to be performed at every stage during the process
- Validation: checks that the right product is being built (refers back to stakeholders – main concern during RE)
- Verification: checks that the product is being built right
 - During design phase: refers back to the specification of the system or software requirements
 - During RE: mainly checking consistency between different requirements, detecting conflicts
- Techniques used during RE
 - Simple checks
 - Formal Review
 - Logical analysis
 - Prototypes and enactments
 - Design of functional tests
 - Development of user manual

Requirements Management

- Necessary to cope with changes to requirements
- Requirements change is caused by:
 - Business process changes
 - Technology changes
 - Better understanding of the problem

 Traceability is very important for effective requirements management





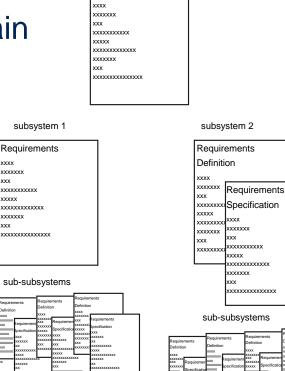
Requirements Documents

- Vision and Scope Document
- Elicitation notes: (Raw) requirements obtained through elicitation; often unstructured, incomplete, and inconsistent
- (Problem domain) Requirements document
- System requirements document
- Software requirements document
 - The software is normally part of a system that includes hardware and software. Therefore the software requirements are normally part of the system requirements.
- Note: System and Software requirements may exist in several versions with different levels of details, such as
 - User (customer) requirements: Statements in natural language plus diagrams of the services the system provides and its operational constraints; written for customers
 - Detailed requirements: A structured document setting out detailed descriptions of the system services; often used as a contract between client and contractor. This description can serve as a basis for a design or implementation; used by developers.

Types of Requirements Documents

Two extremes:

- An informal outline of the requirements using a few paragraphs or simple diagrams
 - This is called the requirements definition
- A long list of specifications that contain thousands of pages of intricate requirements describing the system in detail
 - This is called the requirements specification
- Requirements documents for large systems are normally arranged in a hierarchy



Requirements





The Requirements Analyst¹

- Plays an essential communication role
 - Talks to users: application domain
 - Talks to developers: technical domain
 - Translates user requirements into functional requirements and quality goals
- Needs many capabilities
 - Interviewing and listening skills
 - Facilitation and interpersonal skills
 - Writing and modeling skills
 - Organizational ability
- RE is more than just modeling... This is a social activity!



For More Information

B. A. Nuseibeh and S. M. Easterbrook, Requirements Engineering: A Roadmap. In A. C. W. Finkelstein (ed) The Future of Software Engineering, ACM Press, 2000 <u>http://www.cs.toronto.edu/~sme/papers/2000/ICSE2000.pdf</u>
Simson Garfinkel, History's Worst Software Bugs, Wired News, 2005 http://www.wired.com/news/technology/bugs/0,2924,69355,00.html
INCOSE Requirements Working Group http://www.incose.org/practice/techactivities/wg/rqmts/
Tools Survey: Requirements Management (RM) Tools http://www.incose.org/productspubs/products/rmsurvey.aspx http://www.volere.co.uk/tools.htm
IEEE (1993) Recommended Practice for Software Requirements Specifications. IEEE Std 830-1993, NY, USA.
IEEE (1995) Guide for Developing System Requirements Specifications. IEEE Std P1233/D3, NY, USA.
Requirements Engineering Conference http://www.requirements-engineering.org/

Main References



Jeremy Dick, Elizabeth Hull, Ken Jackson: Requirements Engineering, Springer-Verlag, 2004



Soren Lauesen: Software Requirements - Styles and Techniques, Addison Wesley, 2002





Karl E. Wiegers: Software Requirements, Microsoft Press, 2003



Gerald Kotonya, Ian Sommerville: Requirements Engineering – Processes and Techniques, Wiley, 1998



Roger S. Pressman: Software Engineering – A Practitioner's Approach, McGraw-Hill, 2005



Tim Lethbridge, Robert Laganière: Object Oriented Software Engineering: Practical Software Development using UML and Java, 2nd edition, McGraw-Hill, 2005



Ivy F. Hooks, Kristin A. Farry: Customer-Centered Products – Creating Successful Products Through Smart Requirements Management, Amacom, 2001



CHAOS Report, Standish Group